Qsis Upgrade

9.2 and PeopleTools 8.57



- Two upgrades in one
 - Campus solutions $9.1 \rightarrow 9.2$
 - PeopleTools 8.56 → 8.57
- Will affect functionality, navigation and security
 - New more modern look and feel
 - New Navigation may take some time to get used to
 - Governance are working to ensure all accounts are working as they should
- Ultimately most underlying pages remain the same

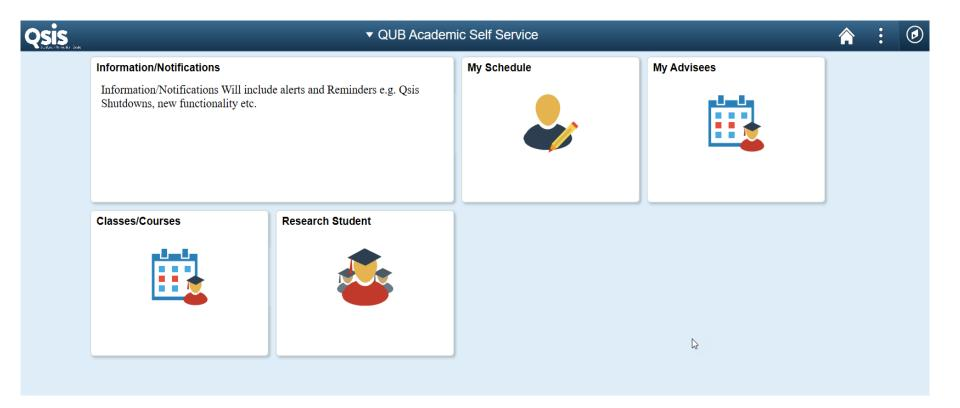
Self Service



- The new interface allows configuration of Self Service so that it is more user friendly
- We are going to implement Tile navigation for both students and academics
- Qsis access remains automatic for these groups
- School staff will also be able to see these tiles if they are attached to a class

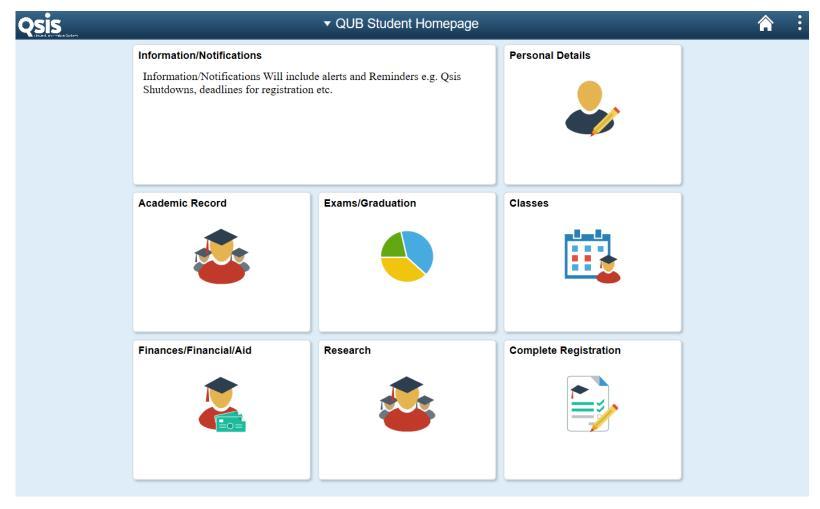
Academic Self Service





Student Self Service





Note: No other navigation

New Navigation

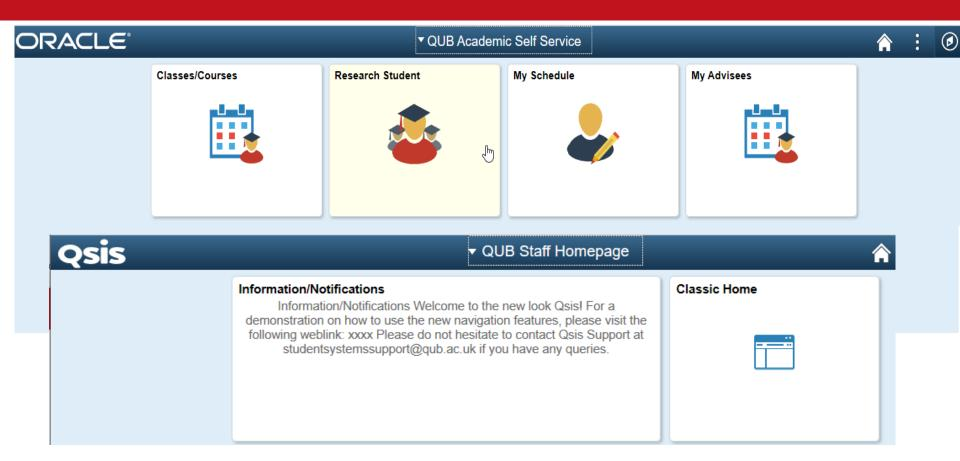


4 New Terms

- 1. Responsive Fluid Tiles
- 2. NavBar
- 3. Drop down menus replaced by Navigator
- 4. Classic Home necessary for pagelets

FLUID Tiles





Academics and students click on the respective tile - underneath will be menu items grouped together for ease of use Initially most staff will just see a couple of tiles

NAVBAR





Existing drop-down menus along the top left have disappeared Either use tiles or select the icon for NavBar

Drop-down menus v Navigator



 Open the NavBar to see the Navigator which replaces the breadcrumb style menus along top



Classic Home



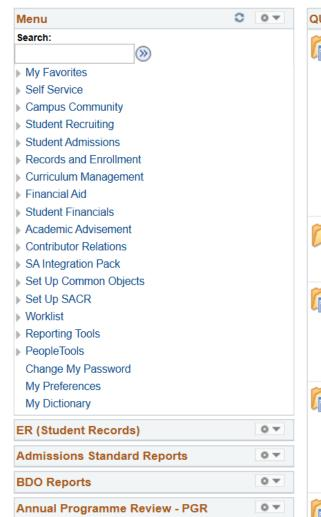
ORACLE







Personalize Content | Layout





Resit Students

Graduation

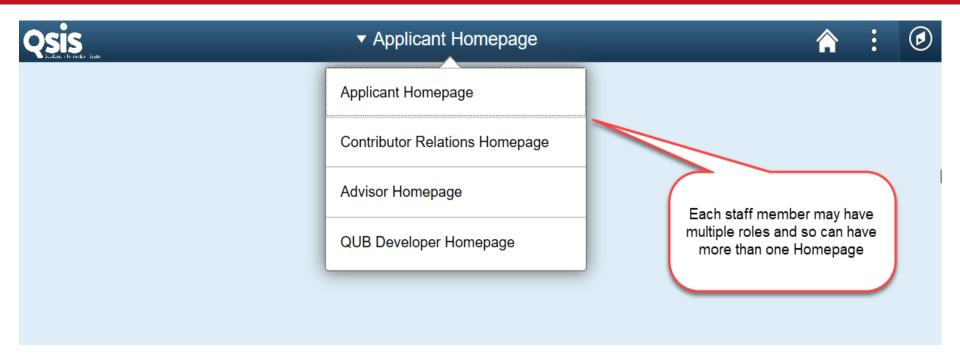
Graduation

Users will have to select *Classic Home* in order to locate their pagelets (the 'old style' menu can also be located here)

Classic Home may be a tile on your Homepage or can be selected from the NavBar

Multiple Homepage options

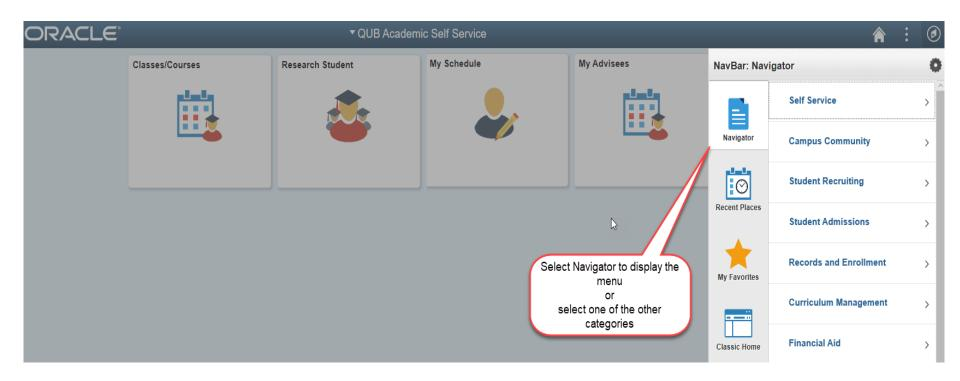




- Staff can have multiple Homepage options (e.g. an Admin person may also be attached to classes)
- Regardless of Homepage, the NavBar will always show the same menu items (only the tiles will be different)
- Click on the HOME icon to return to your HOME page

Using the NavBar

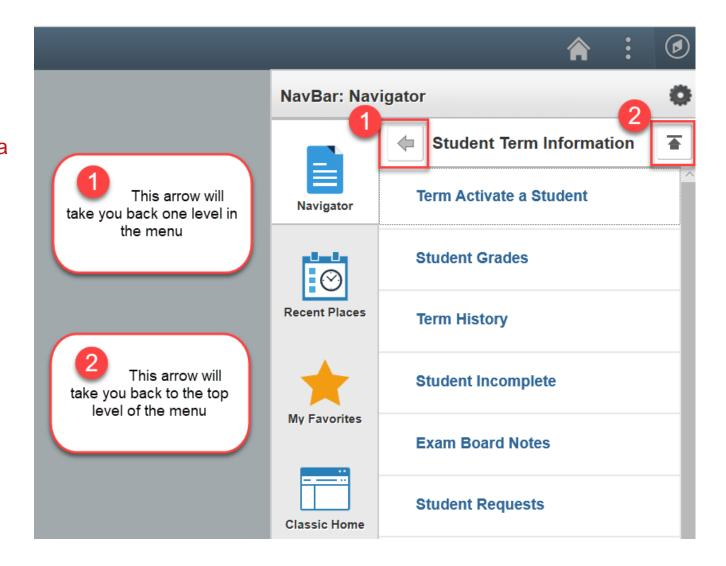




Navigating the Navigator!



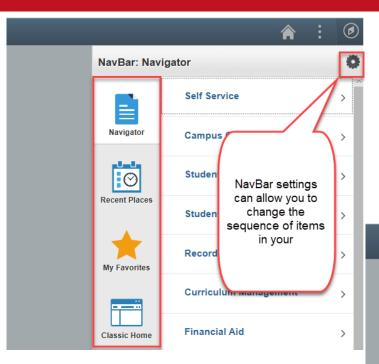
Once in the
Navigator you can
either go back up a
level e.g. to
Records and
Enrollment or go
back to the Main
Menu items

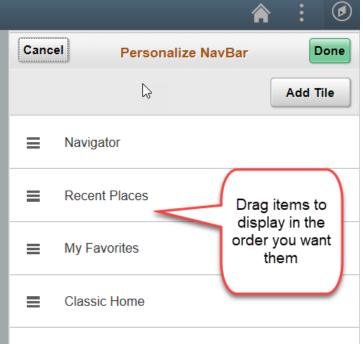


Navigating the Navigator!



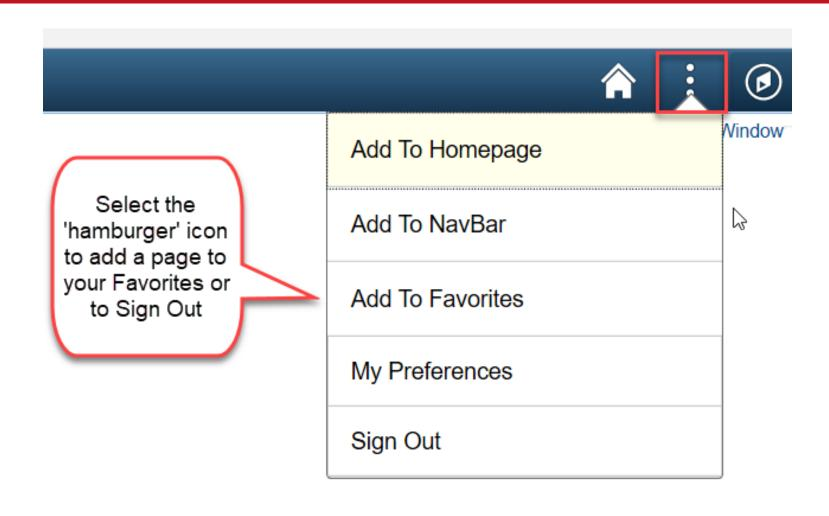
The order of items in your NavBar can be adjusted so that you can have Favorites at the top or the Navigator. Within Settings, click and drag.





The Hamburger!



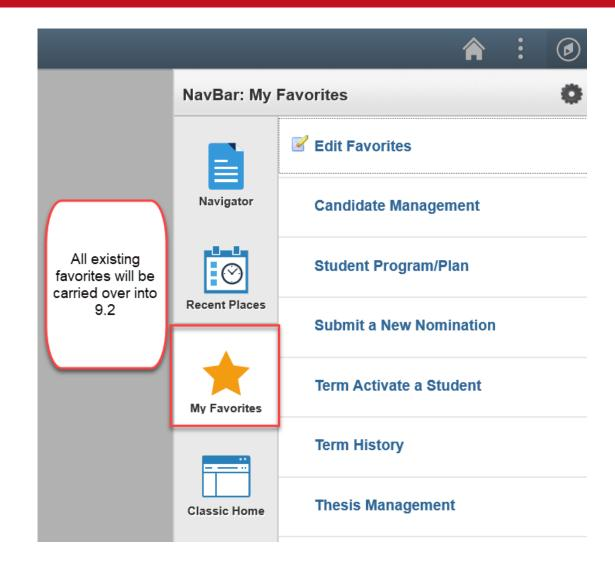


Favorites



A user will be able to see all of their existing Favorites from the 'old' Qsis.

Favorites can also be removed or the display sequence changed using Edit Favorites



Favorites



Favourites display alphabetically

Use the sequence numbering to change the order of the display of your Favorites

Edit Favorites

Select the Save button after editing or deleting favorites to apply your changes.

Save

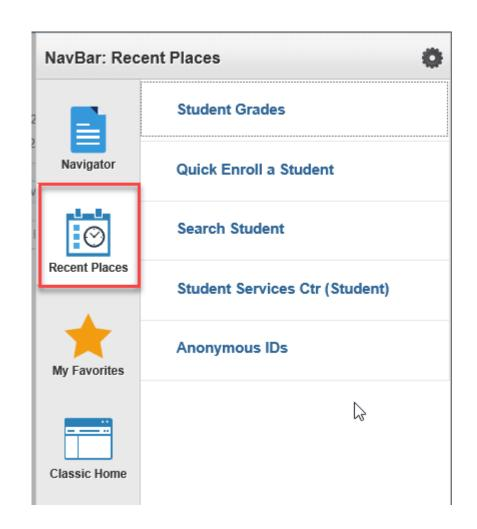
Favorites 6 rows								
Delete Selected								
	*Favorite	Sequence number						
	Candidate Management	0						
	Student Program/Plan	1						
	Submit a New Nomination	0						
	Term Activate a Student	3						
	Term History	2						
	Thesis Management	0						

Recent Places



Recent places will hold a history of the last 5 pages to which you have visited via the Navigator.

Note: this will not take into account any pages that you accessed via Classic Home or pagelets

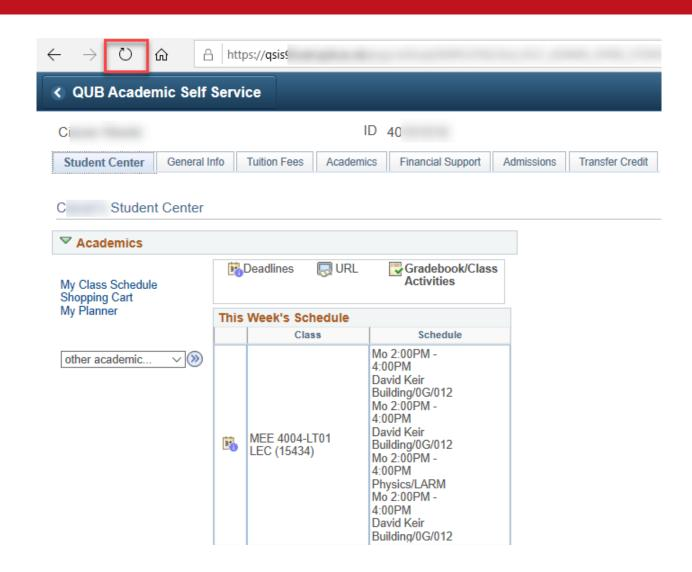


Refresh screen



On some screens the refresh screen icon will take you back to the search screen for that particular page.

You can also use the **F5** button to refresh a page

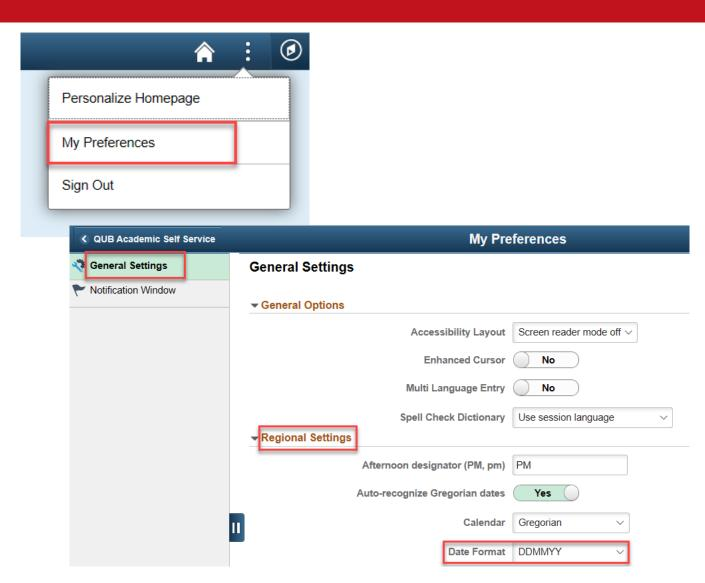


My Preferences



Some users may find their dates appear in American format MM/DD/YY.

This should be checked by each user and updated in My Preferences as necessary to be DD/MM/YY

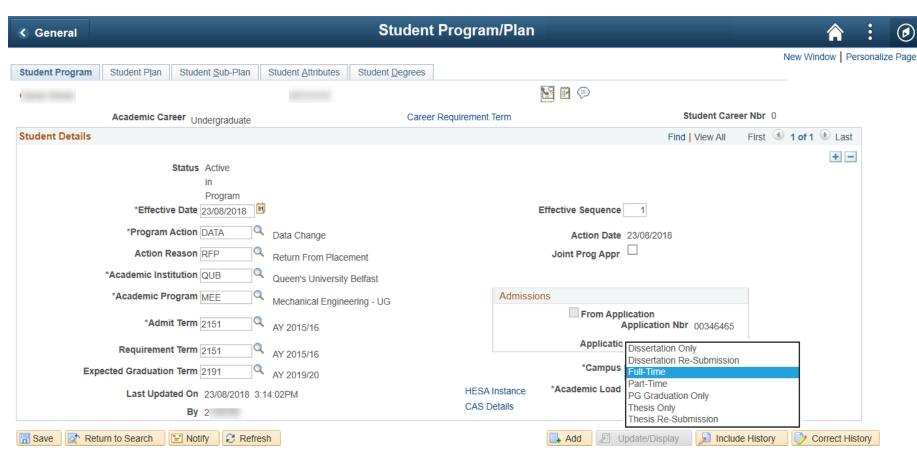




- New Colour Scheme more modern
- Long labels rather than short labels
- Some fields are now right aligned
- Some data will now span over two lines



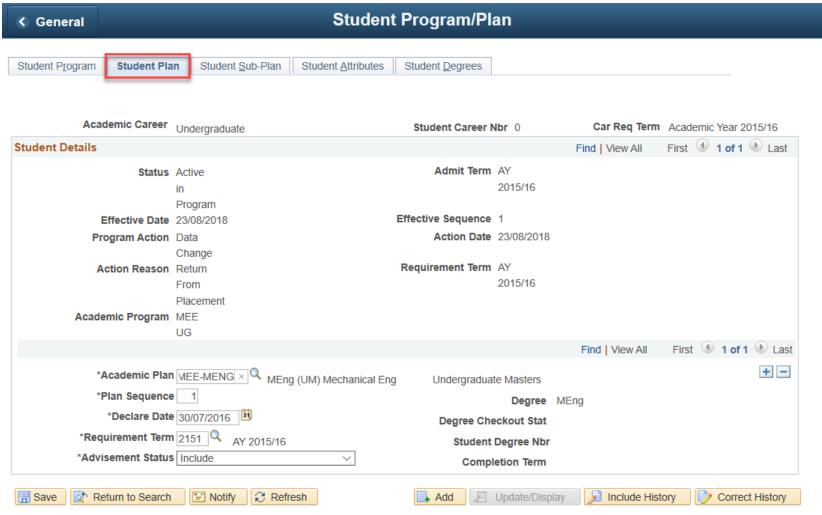
New tangerine colour scheme & label terminology out in full



Student Program | Student Plan | Student Sub-Plan | Student Attributes | Student Degrees



Alignment may appear differently & spans across several rows





Form of Study terminology: Enrollment
 Class Enrollment

Term Activation	Enrollment Limit	Student Session	Terms In F	Residence	Term Control Da	ates External Stud	dy		
Academic Caree	r Details						Find View All	First 🕙 1 o	f 1 🕑 Last
	Academic Career	Undergraduate							
							Find View All	First 🕚 1 of	5 🕪 Last
	Acad	lemic Institution	QUB	Queen's Ur	niversity Belfast		8 9	P	+ -
	Term	2191	AY 2019/20) Semester	Activat	tion Date 01/09/2019			
	Stu	dent Career Nbr	0	Mechanical	Engineering - UG	i			
	Override All A	cademic Levels				Academic	2019		
	Override	Projected Level			ι	Year oad Determination.	Units		B
	Academic L	evel - Projected		5th Year		*Form of Study	Class Enrollment		
	Academic Le	evel - Term Start		5th Year		Academic Load			
	Academic L	evel - Term End		5th Year		*Billing Career	Sandwich Study Abroad		
	Leve	el Determination	Units			Eligible To Enroll	Winter Graduation		

9.2 Implementation



Qsis Shutdown 3pm 3rd July to 8am 7th July

GO LIVE: Tuesday 7 July 2020