WK PAEDIATRIC DELIRIUM GROUP Guide to using the CAPD Audit Tool

This is a guide to completing the CAPD audit tool, for use in UK PICU's using Comfort B and CAPD scoring. It may be adapted by each PICU to suit their needs. This audit is not mandatory, but may be helpful in establishing and monitoring CAPD scoring. Frequency of audit can be determined by individual PICU's, though a minimum of 1 audit per month is recommended. Results can highlight areas of delirium scoring which do not meet standards and help target teaching and learning.

The CAPD scoring sheet and other resources can be downloaded from the UK Paediatric Delirium Group website @ <u>https://www.qub.ac.uk/sites/uk-paediatric-delirium-group/</u>

Further details on how to complete each column can be found by hovering mouse pointer over the small red dot at in the top right corner of each column header.

Hover mouse point						
this corner and furt information should						
	арреаг					
	Bed nun	nber	Patient detail correct	Is	Comfort B Score recorded	Is Con
		*		*	*	
	1					
	2					

Audit details

Complete audit details at the top of the spreadsheet.

	Insert Audit date	L		U U	Insert Unit name
	Call is suite formattad	14 March 2022	PICU Name		
Cell is auto formatted	1=compliant/not required	Hospital		Insert Hospital name	
		0=not complant	Auditor		
			1		Insert Auditor name

<u>Column A – Bed number</u>

Record each bed number included in the audit. Additional rows may be added by following the instructions below. Formulas for each column should be automatically copied in to the new row. Rows may deleted without affecting the table formulas if they are not required, for example – if there is no patient in bed 7, the row may be deleted or number changed to correspond to another bed.

WK PAEDIATRIC DELIRIUM GROUP Guide to using the CAPD Audit Tool

Be	d number 👻		vs may be added er bed number on "	by: bottom rowof table	
Insert new row by clicking on the last row	1 2 3 4	Select "ok" Adjust bed nu	imbers as necessa	iry las which should copy in	to the new row
Add new rows and	5	1	1	Y Y	1
insert bed numbers as	7	1	1	Y	0
required	8	1	1	Y	1
•	9	1	1	Y	0
	10	1	1	Y	0
	11	1	1	Y	1
	12	1	1	Y	1

Column B – Patient Details

Check patient chart has correct details. This may be a label or transcribed. If using an electronic format, check patient details are correct on the system.

If details are correct, score '1'.

If details are incorrect, score '0'.

	Patient Details are present and correct (label or transcribed)				
ımber	Patient details correct	Comfort B Score recorded	Is Comfort B score 12 or more? (Y/N)	If	
*	~	v	· · · · · · · · · · · · · · · · · · ·		
	1	1	Y		
1	0	0	N		

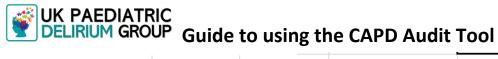
CAPD should be recorded at least once per shift from admission if Comfort B is 12 or more. The following parts of the audit must be taken from **most recent opportunity to record in the 24 hour period prior to audit**.

Column C – Comfort B Score recorded

Check patient chart for Comfort B score. If Comfort B is not recorded, chart compliance will automatically default to zero as Comfort B **must** be recorded for all patients.

If recorded, score '1'.

If not recorded score '0'.



			Has Comfort B Score	
ımber	Patient details correct	Comfort B Score recorded	been recorded?	If Com the I CAPD
	1	1	Y	
1	n	n	N	

Column D – Is Comfort B Score 12 or more?

Comfort B score should always be recorded on the chart.

If Comfort B score has been recorded as 12 or more insert 'Y'.

If Comfort B score is not recorded or is 11 or less score 'N'.

	PAEDIA IRIUM GI	TRIC ROUP		1=compliant/not required 0=not complant	PICU Name Hospital Auditor	
Bed number	Patient details correct	Comfort B Score recorded	Is Comfort B score 12 or more? (Y/N)	In the last 24 hours, ha If cc Y = yes N = no the This column does not co CAPI calculation		c
1	1	1	Y	[□] 1	[□] 1	Y ^E
2	0	0	N	0	0	N

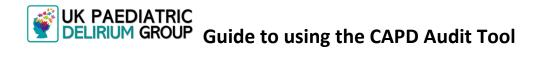
Column E - If Comfort B is 12 or more in the last 24 hours, are ALL CAPD parameters 1-8 scored?

If Comfort B score is 12 or more CAPD must be assessed and recorded using the 8 assessment domains on the chart.

If CAPD assessment has been completed for all 8 domains **OR** CAPD is not required as Comfort Score is less than 12 then score '1'.

IF CAPD assessment has not been completed but should have been as Comfort B score is 12 or more **OR** not completed in entirety using all 8 CAPD domains score '0'.

	PAEDIA JRIUM GI	ROUP		1=compliant/not required 0=not complant	H A
Audit most r 1 = done OR	not required as (y to score during Comfort B less that	previous 24 hours	If Comfort B is 12 or more in the last 24 hours, are ALL CAPD parameters 1-8 score	
1	1	1	Y	1	Τ
2	0	0	N	0	
-		-	I	-	



Column F - Has CAPD been totalled correctly?

Verify the CAPD score by adding all 8 domain scores together. Check this correlates with CAPD score recorded on the chart.

If CAPD score has been totalled correctly **OR** is not required as Comfort B score is less than 12, score '1'.

IF CAPD score is not correct **OR** has not been recorded but should have been, score '0'.

			o=not complaint	Auditor
	1	= correct / not require	ing all parameter scores d as Comfort B is less than 12	
nt details prrect	Comfort B Scor recorded	= not correct more? (Y/N)	the last 24 hours, are ALL CAPD parameters 1-8 score	Has CAPD been totalled correctly?
1	1	Y	1	1
-	2			-

Column G – Is CAPD 9 or more?

It may be of interest to units to know how many patients are screening 'delirium positive' during the audit. This will not count towards compliance score.

Score 'Y' if Yes

Score 'N' if No or not screened

_							
_		Enter 'Y' if Yes Enter 'N' if No or not screened This is for the benefit of the the unit to know how many patients have					
n	Is CAPD score 9 or	screened 'delirium po Has the chart been	sitive' during the a	audit.			
	more?	initialled	score				
Ψ.	▼	· · · · · · · · · · · · · · · · · · ·		*			
	Y	1	100%				
	N	1	0%				

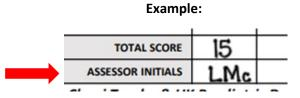
The number of patients with a CAPD score of 9 or more (therefore 'delirium positive') will be calculated as a percentage of all audited patients at the bottom of this column.

1	Y	0	80
1	N	1	80
1	N	This cell will tot	al natients
Delirium Positive		Over screened as 'de	lirium positive'
Patients	42%		•

WK PAEDIATRIC DELIRIUM GROUP Guide to using the CAPD Audit Tool

Column H - Has the Chart been initialled?

The initials of the staff member conducting the CAPD assessment should be clearly documented at the bottom of the chart. On electronic systems this should also be easily identifiable. This must be completed for all patients even in CAPD score is not required.



Score '1' if this has been completed

Score '0' if this is blank / not correct

/not required	Hospital				
lant 🗖	Auditor				
All charts must be initialled, even if CAPD not required 1 = completed 0 = not completed					
B is 12 or note in	Has CAPD Deen	Is CAPD score 9 or	Has the chart been		
4 hours, are ALL	totalled	more?	initialled		
neters 1-8 score 🖕	correctly?	•	•		
1	1	Y	1		
0	0	N	1		
0	1	v	1		

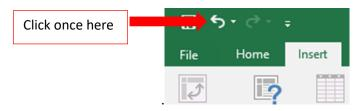
Column I – Compliance score

Each cell in this column has a formula embedded which will auto calculate the compliance score for each row and overall compliance score for the audit.

iditor						
This column has a formula which will automatically calculate compliance percentage of all required elements. Do not enter anything in this column.						
totalled	Is CAPD score 9 or	Has the chart been	Compliance			
	more?	initialled	score			
correctly?	•	•	*			
1	Y	1	100%			
0	N	1	0%			

WK PAEDIATRIC DELIRIUM GROUP Guide to using the CAPD Audit Tool

Do not enter a value in this cell as the formula will be overwritten. If this occurs, 'undo' by clicking once on the arrow at the top left of the computer screen.



If this does not work, copy and insert the formula from the cell above.

Completed audit tool should resemble this:

MI		TRIC			PICU Name			
				1=compliant/not required	Hospital			
				0=not complant	Auditor			
Bed number	Patient details correct	Comfort B Score recorded	Is Comfort B score 12 or more? (Y/N)	If Comfort B is 12 or more in the last 24 hours, are ALL CAPD parameters 1-8 score	Has CAPD been totalled correctly?	Is CAPD score 9 or more?	Has the chart been initialled	Compliance score
1	1	1	Y	1	1	Y	1	100%
2	0	0	N	0	0	N	1	0%
3	1	1	N	0	1	Y	1	80%
4	1	1	Y	1	1	Y	1	100%
5	1	1	Y	0	0	N	1	60%
6	1	1	Y	1	0	N	1	80%
7	1	1	Y	1	1	Y	1	100%
8	1	0	Y	0	0	N	1	0%
9	1	0	N	0	0	N	1	0%
10	1	1	Y	1	1	Y	0	80%
11	1	1	Y	1	1	N	1	100%
12	1	1	N	1	1	N	1	100%
					Delirium Positive Patients	42%	Overall Compliance Score	67%

When the audit has been completed, a % score will be generated for each chart. An overall compliance score will be generated for the audit also. Individual units may wish to have a 'pass' score for audit reporting purposes. This threshold is for the unit to decide.

The UK delirium group has not recommended a 'pass' score but may periodically request units provide overall compliance scores to monitor implementation of delirium scoring across UK PICU's. Identity of reporting units will remain confidential.

Finally, save the audit for future reference.

Please address any questions or feedback in relation to this audit tool to maeve.murray@northerntrust.hscni.net